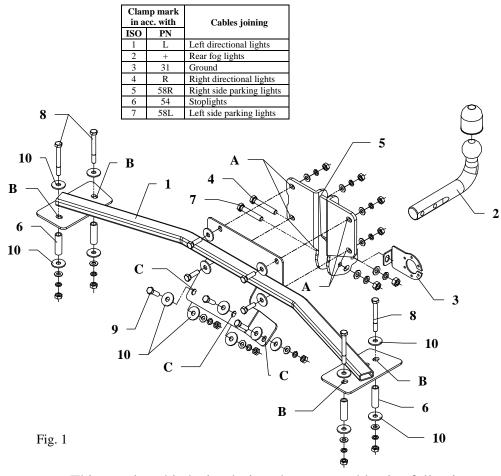
FITTING INSTRUCTION



This towing hitch is designed to assembly in following cars: **OPEL ASTRA F, 3/5 doors, unscrewed ball,** produced since 09.1991 till 2002, catalogue no. **E33** and is prepared to tow trailers max total weight **1500 kg** and max vertical load **75 kg**.

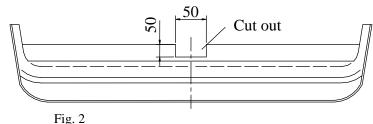
From manufacturer

Thank you for buying our product. Their reliability has been confirmed in many tests. Reliability of towing hitch depends also on correct assembly and right operation. For this reasons we kindly ask to read carefully this instruction and apply to hints.

The towing hitch should be install in points described by a car producer.

The instruction of the assembly

- 1. Disassemble the bumper.
- 2. Drill 4 holes (pos. A) in the rear panel using drill ø11mm.
- 3. Drill holes (pos. B) in the trunk on the left and right side toward the chassis members using drill ø11mm.
- 4. Position the main bar of the towing hitch (pos. 1) to the trunk and fix it with the bracket (pos. 5) through the holes (pos. A) using bolts M10x35mm (pos. 9).
- 5. Position the sleeves L=58mm (pos. 6) at the bottom of the car, and then fix it through the holes (pos. B) using bolts M10x90mm (pos. 8) and large washers (pos. 10).
- 6. From the trunk side drill holes Ø11mm through the towing hitch holes (pos. C) and fix it using bolts M10x35mm (pos. 9) and large washers (pos. 10).
- 7. Cut the bumper according to fig. 2 and then reassemble it.



- 8. Fix tow ball (pos. 2) using bolt M12x75mm (pos. 4) and M12x70mm (pos. 7). With bolt M12x75mm fix also a socket plate (pos. 3). See figure 1.
- 9. Tighten all nuts and bolts according to the torque shown in the table.
- 10. Connect the electric wires according to the instructions of the car.
- 11. Complete the paint cover of towing hitch (during the mounting paint cover could be destroyed).

Torque settings for nuts and bolts (8,8):	
M 8 - 25 Nm	M 10 - 55 Nm
M 12 - 85 Nm	M 14 - 135 Nm

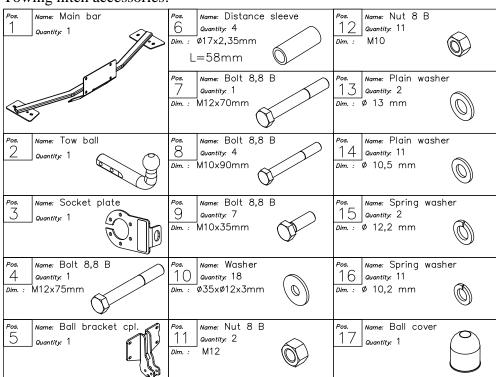
NOTE

After install the towing hitch you should get adequate note in registration book (at authorised service station). The car should be equipped with:

- Indicators
- Tow mirrors

After 1000km check all bolts and nuts. The ball of towing hitch must be always kept clear and conserve with a grease.

Towing hitch accessories:





PPUH AUTO-HAK S. J.

Produkcja Haków Holowniczych Henryk & Zbigniew Nejman 76-200 SŁUPSK ul. Słoneczna 16K tel/fax (059) 8-414-414; 8-414-413 E-mail: office@autohak.com.pl www.autohak.com.pl

Towing hitch (without electrical set)

Class: A50-X Cat. no. E33 Technical data:
Designed for: D-value: 7,65 kN

Manufacturer: OPEL maximum trailer weight: 1500 kg
Model: ASTRA F maximum vertical cup load: 75 kg

Type: 3/5doors, unscrewed ball produced since 09.1991 till 2002

Approval number acc. to regulations EKG/ONZ 55.01: E20-55R-01 0896

Foreword

This towing hitch is designed according to rules of safety traffic regulations. The towing hitch is a safety component and can be install only by qualified personnel. Any alteration or conversion of the towing hitch is prohibited and would lead to cancellation of design certification. Remove insulating compound and underseal from vehicle (if present) in the area of the matting surfaces of the towing hitch. The vehicle manufacturer's specifications regarding trailer load and max. vertical cup load are decisive for driving whereat values for the towing hitch cannot be exceeded.

D-value formula:

$$\frac{\text{Max trailer weight [kg]} \times \text{Max vehicle weight [kg]}}{\text{Max trailer weight [kg]}} \times \frac{9,81}{1000} = D [kN]$$