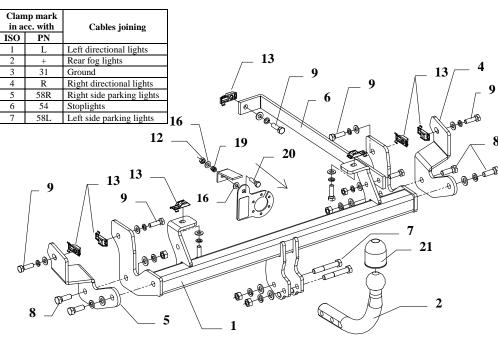
#### FITTING INSTRUCTION



This towbar is designed to assembly in following cars: **Peugeot 807, Fiat Ulysse, Citroen C8, Lancia Phedra** (all 5 doors and VAN) produced since produced since 09.2002 till 10.2005 and since 11.2005 catalogue no. **F26** and is prepared to tow trailers max total weight **1850 kg** and max vertical load **76 kg**.

#### From manufacturer


Thank you for buying our product. Their reliability has been confirmed in many tests. Reliability of towbar depends also on correct assembly and right operation. For this reasons we kindly ask to read carefully this instruction and apply to hints.

The towbar should be install in points described by a car producer.

# **Fitting instructions**

- 1. Disassemble the rear bumper .
- 2. Mounting points are original points described by a car producer. This places are covered by sticker, take them out.
- 3. To uncovered holes put special nuts "Caget nut" (pos.13).
- 4. Put mian bar of the towbar in this way, so towbar's holes agree with caget nut, fix by M10x35mm bolts (pos. 9) as shown on the drawing (loosely).
- 5. Fix side brackets pos. 4, 5 and flat bar pos. 6.

6. Cut the bumper according to the fig. 2 and then reassemble it.



Torque settings for nuts and bolts (8,8):		
<b>M6 -</b> 11 Nm	<b>M8 -</b> 25 Nm	<b>M10 -</b> 50 Nm
<b>M12 -</b> 87 Nm	<b>M14 -</b> 138 Nm	<b>M16</b> - 210 Nm

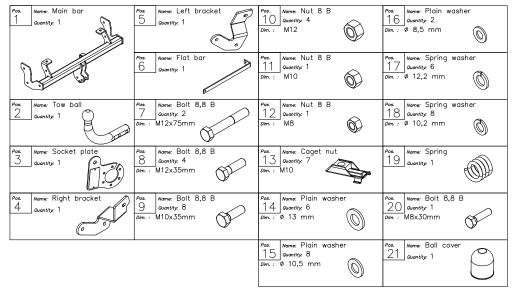
### NOTE

After install the towbar you should get adequate note in registration book (at authorised service station). The car should be equipped with:

- Indicators
- Tow mirrors

After 1000km of exploitation check all bolts and nuts. The ball of towbar must be always kept clear and conserve with a grease.

#### Towbar accessories:





# AUTO-HAK Sp. z o. o.

ul. Słoneczna 16K 76-200 SŁUPSK tel./fax. 59 8 414 414; 59 8 414 413 E-mail: <u>office@autohak.com.pl</u> www.autohak.com.pl

# **Towing hitch (without electrical set)**

Class: A50-X Cat. no. F26	Technical data:	
Designed for:	<b>D</b> -value: <b>10,45 kN</b>	
Peugeot 807 – 5 doors, VAN	maximum trailer weight: 1850 kg	
Fiat Ulysse – 5 doors, VAN (179),	maximum vertical cup load: 76 kg	
Citroen C8 – 5 doors, VAN,		
Lancia Phedra – 5 doors, VAN (179)		
produced since 09.2002 till 10.2005 and since 11.2005		

Approval number acc. to regulations EKG/ONZ 55.01: E20-55R-01 0837

#### Foreword

This towing hitch is designed according to rules of safety traffic regulations. The towing hitch is a safety component and can be install only by qualified personnel. Any alteration or conversion of the towing hitch is prohibited and would lead to cancellation of design certification. Remove insulating compound and underseal from vehicle (if present) in the areas of the matting surfaces of the towing hitch. The vehicle manufacturer's specifications regarding trailer load and max. vertical cup mass are decisive for driving whereat values for the towing hitch cannot be exceeded.

D-value formula:

$$\frac{\text{Max trailer weight [kg]}}{\text{Max trailer weight [kg]}} \times \frac{\text{Max vehicle weight [kg]}}{\text{Max trailer weight [kg]}} \times \frac{9,81}{1000} = D [kN]$$